Password reset instructions

Table of Contents

Perfo	Performance Budgeting (PB) External Accounts2			
a.				
b.				
	-Service Portal			
	ttps://esupport.virginia.gov			
	Register your account			
	Change your Password			
CI I	Idlige voul Passworu			

Performance Budgeting (PB) External Accounts

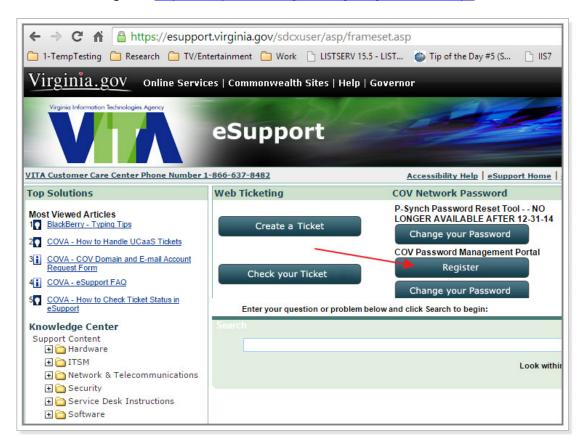
- 1. PB users are authenticated using COV credentials.
- 2. PB users that are not part of the COV network have been given external COV accounts that use the following naming convention: cov\xxFirstname.Lastname
- 3. These external COV accounts have different password requirements.
 - a. Passwords must be changed at least one time every year.
 - b. Accounts will be disabled due to inactivity if not used for 455 (365 + 90) days.

Self-Service Portal

https://esupport.virginia.gov

Register your account

1. Select "Register" on the Self-Service Portal (https://esupport.virginia.gov) or go directly to the following URL: https://covpasswordreg.vita.virginia.gov/default.aspx

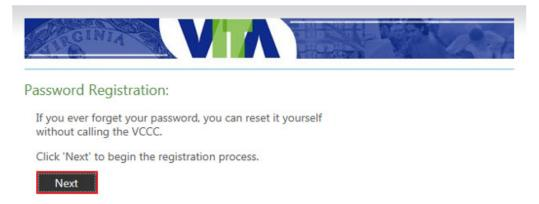


2. You'll then be prompted to enter your COV credentials as seen below (COV\xxfirst.lastname).

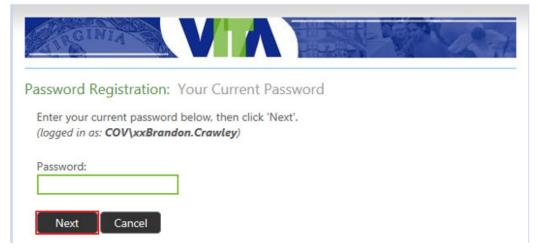


Note: If you have never registered your account AND have forgotten your COV password – You will need to call the VCCC and ask for the password to be reset. You can reach them at 1 (866) 637-8482

3. Click 'Next'



4. Re-enter your COV password, then 'Next'



5. Please answer 4 of these questions.

GINIA			
Password Registration: Register Your Answers			
You must answer at least 4 questions to register. Each answer must contain at least four characters, and no two answers may be the same.	What was the name of your elementary school? What was the color of your first car? What was the name of city that you visited on your first vacation? What is the name of your favorite fictional character? What is the name of the city that you never want to visit again? What was your favorite toy as a kid? What year did you graduate from college? The responses you provide are stored by your organization in Forefront Identity Manager. Next Cancel		
	© 2012 Microsoft Corporation. All Rights Reserved. About		

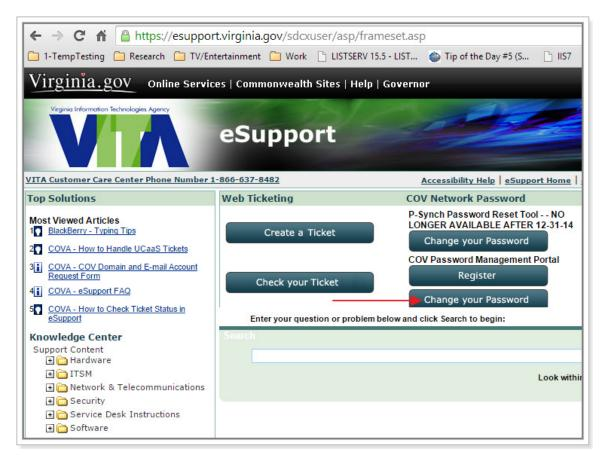
Note: You will need to remember your answers when resetting your password via this site.

6. You are now registered to reset you COV password via the password reset portal. You will receive an email confirming that you have registered your COV account.



Change your Password

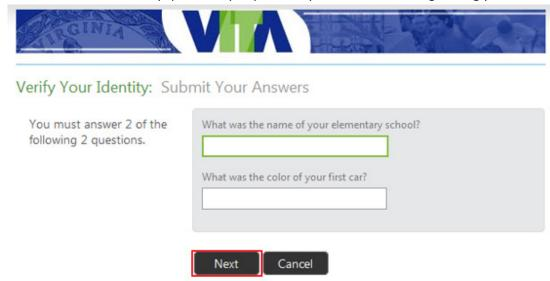
1. Select "Change your Password" on the Self-Service Portal (https://esupport.virginia.gov) or go directly to the following URL: https://covpasswordreg.vita.virginia.gov/default.aspx



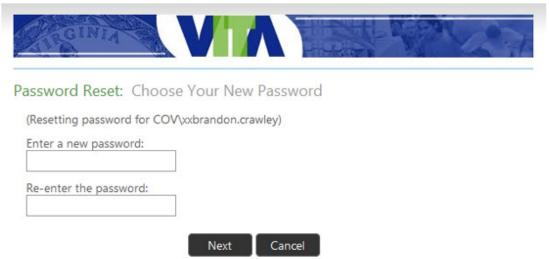
2. Enter your username in the format: COV\xxFirstname.Lastname and click 'next'



3. Answer 2 of the 4 security questions you previously answered when registering your COV account.



4. Enter your new password:



Note: Passwords must contain 8 characters, Upper and lower case letters, and at least one number.

Note: You cannot repeat any of your last 24 passwords.

5. Success! Your COV password has now been reset.

